

SkyLine ChillS Blast Chiller-Freezer 202 (440 lbs) Pass-Through - Remote

ITEM #	
MODEL #	
NAME #	
SIS #	



727759 (EBFA22RPQ)

SkyLine ChillS Remote Passthrough 440lbs 20 Full Sheet Pans (18" X 26") Roll-In

Short Form Specification

Item No.

- Blast chiller freezer with high resolution full touch screen interface, Multilanguage, IP54. ERGOcert. ETL
- OptiFlow air distribution system with 7 fan speed levels
- 3 modes: Automatic (10 food families with 100+ different pre-installed variants); Programs (1000 programs can be stored and organized in 16 different categories); Manual (soft chilling, hard chilling, freezing, holding, turbo cooling and lite hot cycles);
- -Special Cycles (Cruise A.R.T.E chilling, proving, retarded proving, fast thawing, Sushi&Sashimi, Sous-Vide chilling, ice-cream, yogurt and chocolate)
- Special functions: MultiTimer, Make-it-Mine, SkyHub homepage, agenda MyPlanner
- Automatic and manual defrosting and drying
- USB port to download HACCP data, programs and settings.
- 3-point multi sensor core temperature probe \$59
- Remote condensation unit
- R448a, R448aa, R407a, R407f, R449A refrigerant gas
- -Compatible with Electrolux and Rational combi oven trolleys

Main Features

AIA#

- Holding at +37°F (+3°C) for chilling or -8 °F (-22°C) for freezing, automatically activated at the end of each cycle, to save energy and maintain the target temperature (manual activation is also possible).
- Blast Chilling cycle: 440 lbs (200 kg) from +195°F (+90°C) up to +37°F (+3°C) in less than 90 minutes.
- X-Freeze: cycle (+50°F to -42°F/+10°C to -41°C): ideal for blast freezing all kinds of food (raw, half or fully cooked).
- Lite-Hot cycle (+104°F to 0°F/+40°C to -18°C): Ideal for soft heating preparations.
- Infinite Cycle: chiller works continuously at the desired temperature; ideal for continuous production.
- Automatic chilling/freezing mode including 10 food families (meat, poultry, fish, sauces and soup, vegetables, pasta/rice, bread, pastries and sweet bakery, dessert, beverage fast cooling) with 100+ different pre-installed variations. The Automatic Sensory Phase of the blast chiller optimizes the chilling process according to size, quantity and type of food loaded to achieve the selected result. Real time monitoring of chilling parameters. Personalize and save up to 70 variations per family.
- Cycles+: Cruise Chilling (Patented EP1716769B1 and related family) automatically sets the parameters for the quickest and best chilling (it works by probe) - Fast Thawing - Sushi&Sashimi (anisakis-free food) - Sousvide chilling - Ice Cream
- Programs mode: up to 1000 programs can be stored in the blast chiller's memory, to recreate the exact same high standard at any time. The programs can be grouped in 16 different categories to better organize the menu. 16-step chilling programs also available.
- MultiTimer: Special feature to manage up to 20 different cooking cycles at the same time in the same cavity guaranteeing even cooking results. Up to 200 MultiTimer available programs
- 3-point multi sensor core temperature probe for high precision and food safety.
- A.R.T.E: Remaining time estimation for probe-driven cycles based on artificial intelligence techniques (ARTE 2.0 Patented US7971450B2 and related family) for an easier planning of the activities.
- Automatic and manual defrosting and drying.
- Performance guaranteed at ambient temperatures of +109°F (+43°C)(Climatic class 5 certified).
- OptiFlow air distribution system to achieve maximum performance in chilling/heating eveness and temperature control thanks to a special design of the chamber.

Construction

- Remote refrigeration unit (optional accessory required).
- Solenoid valve to automatically manage the gas pressure in the thermodynamic circuit.
- Main components in 304 AISI stainless steel.
- Evaporator with antirust protection.
- Motors and fan waterproof protected IP23.
- Seamless hygienic internal chamber with all rounded corners for easy cleaning.

APPROVAL:



SkyLine ChillS Blast Chiller-Freezer 202 (440 lbs) Pass-Through - Remote

- Removable magnetic gasket door with hygienic design.
- Ventilator swinging hinged panel for access to the evaporator for cleaning.
- Automatic heated door frame.
- A remote blast chiller and remote condensing unit should be sized appropriately for the application. System design and installation should be managed by a qualified HVAC engineer. This includes unit placement, pipe sizing, pipe routing, and refrigerant charge. Warranty coverage and specified performance are not guaranteed for improperly designed or installed systems.

User Interface & Data Management

- Touchscreen: High resolution interface (translated into more than 30 languages including Spanish and French) color-blind friendly panel.
- SkyDuo: Oven and Blast Chiller automatic communication to guide the user through the cook&chill process by creating a safe controlled environment to optimize time and efficiency (requires optional accessory).
- Picture Management: upload full customized images of cooking cycles or food items
- Make-it-mine: feature to allow full personalization or locking of the user interface by selecting what is visible on screen
- SkyHub:customizable homepageto allow the user to group their favorite functions for immediate access when operating.
- MyPlanner: on-screen agenda where the user can plan their daily work, set reminders for several users and receive personalized alerts for each activity
- USB port to download HACCP data, share chilling programs and configurations.
- e-learning: equipment trainings, how-to guides, and technical documentation easily accessible by scanning QR-Code with any mobile device.
- Data Analytics: automatic consumption visualization at the end of the cycle.

Sustainability



 Human centered design: with 4-star certification for ergonomics and usability.

Included Accessories

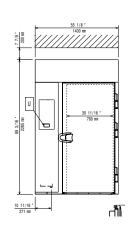
• 1 of 3-sensor probe for blast chiller PNC 880582 freezer

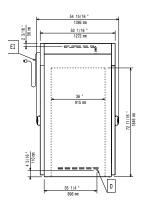
Optional Accessories

Trolley with tray rack, 202 combi oven, PNC 922686 [h=85mm (3 1/3")



SkyLine ChillS Blast Chiller-Freezer 202 (440 lbs) Pass-Through - Remote

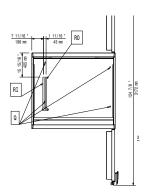




D = Drain

El = Electrical connection

RO = Refrigerant Outlet



Electric

Front

Side

Supply voltage: 208 V/3 ph/60 Hz

Electrical power, default: 6.7 kW

Water:

Drain line size: 3/4" (20 mm)

Installation:

2 in (5 cm) on sides and back.

Clearance:

Please see and follow detailed installation instructions provided with the unit

Capacity:

Max load capacity: 440 lbs (200 kg) 20 - 18" X 26" Full-size sheet pans: Number and type of grids: 20 (GN 2/1; 600x400) Number and type of basins: 30 (360x250x80h)

Key Information:

External dimensions, Width: 55 1/8" (1400 mm) External dimensions, Depth: 54 15/16" (1395 mm) External dimensions, Height: 89 3/16" (2265 mm) Internal Dimensions (depth): 36 1/32" / (915 mm) Internal Dimensions (height): 72 11/16" / (1846 mm) Internal Dimensions (width): 30 11/16" / (780 mm) Shipping width: 58 1/4" (1480 mm) Shipping depth: 58 11/16" (1490 mm) 95 1/4" (2420 mm) Shipping height: Shipping weight: 1056 lbs (479 kg) Shipping volume: 188.44 ft3 (5.34 m3) ETL C&US; ETL SANITATION;

Approvals ErgoCert 4*

Refrigeration Data qoT

Remote refrigeration unit required.

65074 BTU/hr Refrigeration power:

104°F Condensation temperature: 89,6°F Ambient temperature: Connection pipes (inlet): 15/32" Connection pipes (outlet): 55/64"

Note: Refrigeration power calculated at a distance of 65 feet

(20 linear meters).

Refrigeration power at

evaporation temperature:

BTU/h = 66298 (refer above

conditions)

Compatible refrigerant gas: R448A; R449A; R407C

ISO Certificates

ISO 9001; ISO 14001; ISO 45001; ISO 50001

ISO Standards:

Sustainability

Current consumption: 20 Amps Refrigerant weight: 0 g





